RESEARCH ARTICLE

Assessment of feasibility and acceptability of family-centered care implemented at a neonatal intensive care unit in India

Arti Maria¹, James A. Litch^{2*}, Maria Stepanchak², Enisha Sarin³, Rashmi Wadhwa¹ and Harish Kumar³

Abstract

Background: A family-centered care (FCC) parent participation program that ensures an infant is not separated from parents against their will was developed for the caring of their small or sick newborn at a neonatal intensive care unit (NICU) in Delhi, India. Healthcare provider sensitization training directed at psychosocial and tangible support and an audio-visual training tool for parent-attendants were developed that included: 1) handwashing, infection prevention, protocol for entry; 2) developmentally supportive care, breastfeeding, expression of breastmilk and assisted feeding; 3) kangaroo mother care; and 4) preparation for discharge and care at home. The study aimed to examine the feasibility and acceptability of the FCC model in a NICU in India.

Methods: A prospective cohort design collected quantitative data on each parent-attendant/infant dyad at enrollment, during the NICU stay, and at discharge. Feasibility of the FCC program was measured by assessing the participation of parent-attendants and healthcare providers, and whether training components were implemented as intended. Acceptability was measured by the proportion of parent-attendants who participated in the trainings and their ability to accurately complete program activities.

Results: Of 395 NICU admissions during the study period, eligible participants included 333 parent-attendant/infant dyads, 24 doctors, and 21 nurses. Of the 1242 planned parent-attendant training sessions, 939 (75.6%) were held, indicating that program fidelity was high, and the majority of trainings were implemented as intended. While 50% of parent-attendants completed all 4 FCC training sessions, 95% completed sessions 1 and 2; 60% of the total participating parent-attendants completed session 3, and 75% completed session 4. Compliance rates were over 96% for 5 of 10 FCC parent-attendant activities, and 60 to 78% for the remaining 5 activities.

Conclusions: FCC was feasible to implement in this setting and was acceptable to participating parent-attendants and healthcare providers. Parents participated in trainings conducted by NICU providers and engaged in essential care to their infants in the NICU. A standard care approach and behavior norms for healthcare providers directed psychosocial and tangible support to parent-attendants so that a child is not separated from his or her parents against their will while receiving advanced care in the NICU.

Keywords: Neonatal health, Newborn care, family-centered care, Family participatory care, child rights, newbornparent unity, Neonatal intensive care unit, Special newborn care unit, India

²Global Alliance to Prevent Prematurity and Stillbirth (GAPPS), 19009 33rd Avenue W, Suite 200, Lynnwood, WA 98036, USA

© The Author(s), 2021 Open Access This article is licensed under a Creative Commons Attribution 4.0 International License.

which permits use, sharing, adaptation, distribution and reproduction in any medium or format, as long as you give appropriate credit to the original author(s) and the source, provide a link to the Creative Commons licence, and indicate if



Open Access



^{*} Correspondence: jim.litch@gapps.org; jlitch@yahoo.com

Full list of author information is available at the end of the article

Background

The first few weeks of an infant's life are an important time for the formation of healthy attachment between newborn and parents. When an infant is born small or sick, however, separation from the parents during hospitalization can disrupt this bonding process [1]. Modern neonatal intensive care units (NICUs) rely on technically skilled staff to provide care to sick newborns and parental involvement is typically limited to brief visits despite evidence showing the importance of increased parent-infant interaction for newborn health, developmental outcomes, and parental stress [1, 2]. Most parents report anxiety, stress, and a lack of control during their NICU experience [3]. In low-resource settings, NICU care is further complicated by the limited availability of healthcare staff, resulting in high burden on healthcare providers and the potential for reduced quality of care for newborns [4]. Integrating parents into a newborn's care during hospitalization can maintain newborn-parent unity, promote supportive developmental care, and facilitate stable newborn and parent attachment.

The family-centered care (FCC) approach was adapted from the Human Neonatal Care Initiative in the 1990s [5], and existing family participation in inpatient newborn care models to respond to these challenges [6-10]. FCC aims to develop and nurture the family's role in partnership with the healthcare team in the care of a sick newborn [11, 12]. This approach has been shown to improve health and developmental outcomes in newborns, reduce parental stress, and improve healthcare provider satisfaction and resource allocation at health facilities [6-10]. FCC empowers, encourages, and supports the family as a caregiver, along with the nursing staff, to complement care for sick and small newborns. This approach creates an opportunity for parent-child bonding during the critical early life period and enhances parental caregiving competencies which may help parents to provide better care post-discharge. The philosophy of FCC has been recognized by multiple medical societies, the Institute of Medicine, healthcare systems, and Healthy People 2020 as an important strategy to improve patient health, satisfaction, and quality of care [13–16]. Recent studies showed a reduction of length of hospital stay without concomitant increase in readmission or return visits [17, 18]. Although implemented in multiple high-resource settings, no universal model of FCC exists. FCC focuses on the following principles: family participation in care, addressing family needs, collaboration, respect and dignity, and knowledge sharing between the healthcare providers and with families [19].

FCC has been implemented in several high-income countries [20] including Sweden [7], Canada [9], Japan [21], United States [22], Italy [23], and Australia [24].

Outside of high-resource settings, the approach has not been as widely used, although pilot studies have been conducted in South Africa [25] and Iran [26] and a version of this approach is used in NICUs in Brazil [27]. Given the high burden of preterm births that occur in lower-middle-income countries (LMICs), the FCC approach has the potential to significantly improve neonatal outcomes in these settings [28]. There exists a need to document the FCC implementation process and examine the feasibility and acceptability of this model of care in low-resource settings.

In 2008, family engagement was introduced in the NICU at Ram Manohar Lohia (RML) Hospital, a busy tertiary hospital in New Delhi, to aid the nursing team in their duties and overcome severe workforce constraints that limit quality of care. This was the first implementation of family engagement in the NICU in India and the first time such a model has been tested in South Asia. Parents were trained on handwashing, entry protocol, breastfeeding, assisted feeding and skin-to-skin contact for eligible infants, developmentally supportive care, as well as recognition of danger signs and preparation for post-discharge care at home. In 2010–2012 a randomized controlled trial of the approach documented improved breastfeeding rates and no increase in nosocomial infections or adverse events [8].

Following the encouraging results of the trial, an FCC health education program was developed for the parent caring for a small or sick newborn in the NICU, linked to NICU care provider sensitization to effectively communicate with and support parents. This intervention is a paradigm shift in NICU care that transforms parentattendant roles from mere passive observers to active willful participants with the care team through skills building and demonstrated competence. The program includes parent-attendant training on 1) handwashing skills; importance of infection prevention; protocol for entry to nursery; 2) developmentally supportive care (cleaning, sponging, positioning, nesting, handling and interacting with the infant; breastfeeding techniques, expression of breastmilk and assisted feeding); 3) kangaroo mother care; and 4) preparation for discharge and care at home. The resulting collaboration between the families and the healthcare providers creates a mutually respectful partnership that fosters communication between the two stakeholders and develops trusting relationships. In 2014, RML Hospital collaborated with the Norway India Partnership Initiative to pilot test the model in five district-level special newborn care units. Based on the study's results, the Government of India issued a national policy to scale up FCC in all 700 district special newborn care units [29, 30]. In this study, we examine the feasibility and acceptability of implementing this model in the NICU. The results of this evaluation will be used to inform further development of the implementation framework for the FCC model and inform scale-up of this model within India and beyond.

Methods

Study site and characteristics

We conducted this study in the 14-bed NICU at RML Hospital in New Delhi, India. It is a referral neonatal unit in a teaching hospital which provides tertiary neonatal care including assisted ventilation and major surgery for sick newborns. NICU care at the study facility, as well as other facilities in the public health system, is absolutely free of cost. However there are private sector facilities in India that provide care at a cost levied to the patient and his/her family. During each shift, the unit is staffed by up to three nurses and two resident doctors (one senior and one junior). The NICU admits an average of 30 infants per month and has 2 sub-divisions: the intensive care area and a step-down care area for care to infants graduating from intensive care. A dedicated breastmilk expression and storage room with a refrigerator has been created in the unit. Kangaroo mother care (KMC) is provided by the bedside. All eligible infants admitted to the unit during the study period were recruited for participation in the study. Daily trainings for parent-attendants were provided in a designated area situated adjacent to the clinical area with seating for 12-15 persons and an LED television set.

Study design and instruments

This feasibility and acceptability study was conducted using a prospective cohort design. The study protocol and data collection materials were developed by the

Table 1 Family-centered care feasibility and acceptability measures

study team at RML Hospital. We collected quantitative data on all study participants at enrollment, during the NICU stay, and at discharge using structured participant files.

Study measures

We examined the feasibility and acceptability of implementing an FCC model using seven measures. Feasibility measures addressed whether interventions were implemented as intended, such as sensitizing sessions for all healthcare providers, training all parent-attendants, and frequency of training sessions. Acceptability measures focused on whether the intervention was acceptable to parent-attendants and healthcare providers as measured by whether healthcare providers conducted parentattendant training sessions and whether parents were able to complete all activities as intended. Feasibility and acceptability measures are described in Table 1.

Ethical considerations

The study met international ethics requirements and was approved by the RML Hospital New Delhi Ethics Committee, RML Hospital, New Delhi, India, and Quorum Review IRB, Global Alliance to Prevent Prematurity and Stillbirth (GAPPS), Lynnwood, WA, USA (No. 33218). Verbal consent was approved by the Ethics Committee and was obtained from all parent-attendants and healthcare providers participating in the study prior to data collection. We obtained verbal consent in their preferred language to avoid any potential perceived intimidation by requesting a signature, and informed them that their participation would be voluntary and there would be no professional or personal consequences nor

Measure	Description	Population
Feasibility Measures		
Willingness of eligible parent-attendant/infant dyads to participate in the FCC program.	Measured as a percentage of total eligible dyads that agreed to participate in the study.	
Frequency of parent-attendant training sessions per schedule.	Measured as a percentage of sessions that were held, out of the total number of planned training sessions.	Healthcare providers
NICU healthcare providers' being sensitized and aware of the FCC program running in the unit.	Measured as the percentage of doctors and nurses sensitized, out of the total number of doctors and nurses on the unit. Data collected during four time points.	Healthcare providers
Acceptability Measures		
Parent-attendants' attendance in training sessions.	Measured as the percentage of participating parent-attendants who completed all sessions, only sessions 1 and 2, only session 3, and only session 4.	Parent- attendants
Daily participation/engagement of parent- attendants in bedside activities of care of their infants.	Activities were monitored daily for all participants. Measured as the average daily completion for each activity during the study period.	
Competence of the performance of parent- attendants' activities.	Activities monitored by providers during first two months of program implementation. Measured as the percentage of parent-attendants completing each activity correctly.	
Providers' participation in training the parent- attendants.	Measured as the percentage of trained providers who conducted parent- attendant training sessions.	Healthcare providers

Abbreviations: FCC family-centered care, NICU newborn intensive care unit

benefits of participation. Mothers were given the option to read or hear their consent form according to their literacy level. To avoid possible coercion, no financial incentives were provided.

Inclusion criteria and sampling

Parent-attendant/infant dyads were eligible to participate in the study if the infant was hemodynamically stable (not on inotropes), not on ventilation (invasive or noninvasive), and the parent-attendant was willing and available to provide care to the infant. Exclusion criteria included the following: the infant was not hemodynamically stable, the infant was on ventilation, and the parent-attendant was unwilling or unavailable to provide care to the infant.

Of all 395 NICU admissions that occurred during the study period, 1 parent-attendant refused to participate, and 2 infants did not have an available parent-attendant and were therefore not eligible. Another 59 infants were found not to be eligible due to clinical exclusion criteria during their admission. Parents and family members of all eligible infants admitted to the NICU from June 2016 through July 2017 were included in this study.

Data were collected on three groups of participants: 1) parent-attendants, 2) infants, and 3) healthcare providers (doctors and nurses) working in the unit. For each infant admitted to the unit, we identified a primary parent-attendant (either mother, father, grandparent, or other family member), who would be available and willing to care for the infant during the study. Some infants were cared for by more than one parent-attendant; however, for the purpose of this analysis we considered data about the primary parent-attendant only. A total of 392 parent-attendant dyads/infant participated in the study. All healthcare providers assigned to the NICU during the study period were included.

Data collection, management, and analysis

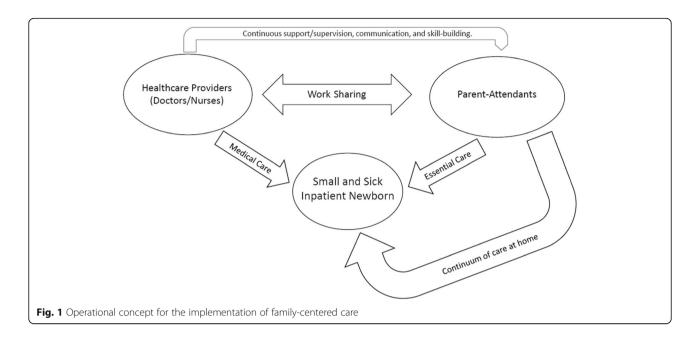
Data were collected from enrollment through discharge for each parent-attendant/infant dyad. Compliance of the parent-attendant with FCC program activities was directly observed during June and July 2016. All data collected from parent-attendant/infant dyads were recorded by a study nurse and entered into the study database. Data collected include demographics, parentattendant training session attendance, parent-attendant activities, unit staff sensitization sessions attendance, and staff participation in conducting training sessions for parents. All data were de-identified and analyzed in analyses Excel. Descriptive were completed to summarize study sample characteristics for parentattendants, healthcare providers, and newborns. All continuous variables were summarized with means, percentages, and ranges. Infants with missing data were excluded from the analysis. However, those who died or left the unit against medical advice, but had complete data recorded, were included in the analysis. Data on healthcare providers were obtained on a quarterly basis from the routine NICU records that did not record personal identifiers.

Intervention characteristics and implementation model

The FCC intervention focuses on developing a participatory collaboration between healthcare providers and parent-attendants in the care of a sick newborn in the NICU. The FCC concept has been implemented in diverse ways, with a common focus on the infant, parent, and healthcare provider triad as a unit of care [31]. For the purpose of this study, we consider the parentattendant and newborn dyad and the provider separately; however, all three are key participants in this model (see Fig. 1).

The healthcare provider component provided sensitization to the FCC approach and training of the healthcare providers as to how to train and support the parent-attendants in a consistent and standardized manner. Healthcare provider buy-in is essential to this model of care, and therefore sensitization sessions were carried out for healthcare providers at the beginning of the study period and every three months during the duration of the study. This accommodates the system of rotational postings from the pediatric department the neonatal Provider to unit. sensitization/training sessions were conducted by the principal investigator and included an in-person training session on the topics covered in the parentattendant trainings and a discussion session. In addition to providing medical care to newborns, healthcare providers led skill-building training sessions for parent-attendants that focused on psychosocial and tangible support, and provided ongoing support, supervision, and continuous communication with parent-attendants in the NICU. Mothers were provided three meals daily at no cost. Financial support to families was provided through a hospital social worker in times of economic hardship. The hospital ensured that families did not have to incur any out of pocket expenditure for medical care that their baby received.

The parent-attendant training sessions were made available daily and the parent-attendants were granted autonomy to decide to participate or not, and could participate in sessions as often as they liked. A comprehensive audio-visual training tool with four sequential modules was developed with multidisciplinary technical input from a neonatologist, community medicine specialist, psychologist, nurse, and Hindi language expert. The topics



included in each session are presented in Table 2. All new participating parent-attendants received training session 1 because it included the initial introduction to FCC and induction into the study. Sessions 1 and 2 were conducted daily as they covered the most essential topics and skills for all parent-attendants. Sessions 3 and 4 were conducted every other day as the former was only for a subset of infants who were eligible for KMC and the latter was only for infants who were expected to be discharged shortly.

During the first two months of the study, nurses formally observed a subset of parent-attendants as they performed essential newborn care activities to assess uptake of the training topics and evaluate whether parents were able to correctly perform all activities. The nurse in charge of the observation randomly selected five parentattendants for observation daily, observed all parentattendant activities, and recorded compliance with proper protocol for all activities performed. During the remainder of the study period, nurses recorded whether each participating parent-attendant completed an activity during each day of admission but did not assess accuracy of the performed skills.

Fidelity of the training sessions for the parentattendants and the sensitization sessions for the healthcare providers were assured through direct supervision from the senior nursing office in the NICU. There were

Table 2 Content of family-center care training sessions for parent-attendants

Session 1: Sensitization to Family-Centered Care	 Describing the program Preparing for entry into nursery (handwashing, gowning, infection prevention, familiarizing with nurser environment)
Session 2: Developmentally Supportive Care	 Minimizing noise, holding infant, nesting, calming infant Cleaning of soiled infant Breastfeeding Expression of breastmilk Spoon/cup feeding Identifying danger signs and when to alert the healthcare provider
Session 3: Kangaroo Mother Care	 Upright positioning of infant Providing skin-to-skin contact
Session 4: Preparation for Discharge and Care at Home	 Preparing for discharge and care at home Handwashing/prevention of infection hygiene Sponging/cleaning Appropriate clothing/thermal care Exclusive breastfeeding and skin-to-skin contact Caring of cord and eyes Identifying danger signs and when to seek medical care Following up and complying with discharge instructions Immunization

no punitive measures or direct incentives provided for the healthcare providers to deliver the training sessions.

Results

Of 395 NICU admissions during the study period, eligible participants included 333 parent-attendant/infant dyads, 24 doctors, and 21 nurses. Most parentattendants were mothers (68%), between the ages of 20– 35 (87.6%), and either illiterate or had completed secondary school (59.2%). Twenty percent of parentattendants were fathers, and 12% were other family members. The average length of stay in the NICU was 15.8 days and the average age at admission was 8.9 days. Of all infants admitted to the NICU during the study period, only 35.5% were female and only 38% were exclusively breastfed (Table 3).

Feasibility

Feasibility of the FCC program was measured by assessing whether the program training components were implemented as intended, and measuring the participation rates of healthcare providers in sensitization sessions. Because turnover of NICU healthcare providers was routine, sensitization sessions were held four times during the study period, in December 2016, June 2016, March 2017, and July 2017. Healthcare providers who received the sensitization then had the option to conduct parentattendant trainings.

Of the 1242 planned parent-attendant training sessions, 939 (75.6%) were held, indicating that program fidelity was high, and most trainings were implemented as intended (Fig. 2).

The percentage of doctors and nurses in the unit that received FCC sensitization training ranged from 50% (21/42) to 84% (36/44). The percentage of healthcare providers receiving FCC training increased in the second half of the study, with more than 83% of staff trained in 2017. Provider training data were collected during discrete time points, therefore multiple provider training contacts are possible.

Acceptability

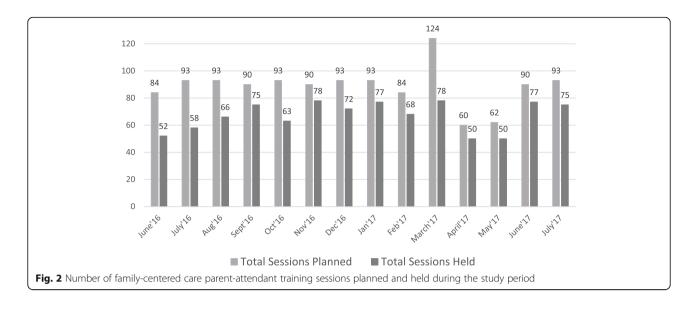
The FCC program was acceptable to both parentattendants and healthcare providers. Parent-attendant acceptability was measured by the percentage of parents who participated in the program trainings and the parent-attendants' ability to accurately complete program activities. Of the 395 parent-attendant/infant dyads admitted to the NICU, 392 (99.2%) agreed to participate in the FCC program and had at least 1 parent-attendant available. One parent refused participation and two infants did not have an available parent-attendant and were therefore not eligible.

newborns				
Characteristics	Number ^a	Percentage		
Parent-Attendants, n = 444				
Age (years)				
20–35	389	87.6		
36–50	39	8.8		
> 50	16	3.6		
Sex				
Female	320	72.1		
Male	124	27.9		
Relationship				
Mother	302	68.0		
Father	89	20.0		
Other	53	12.0		
Literacy level				
Illiterate	97	21.8		
Secondary school	166	37.4		
High school	70	15.8		
Graduate	77	17.3		
Postgraduate	34	7.7		
Newborns, n = 395				
Sex				
Female	140	35.5		
Male	255	64.5		
Avg. length of stay (days)	15.8	-		
Mean deaths per month	4	-		
Mean birthweight (g)	2291	-		
Mean age at admission (days)	8.9	_		
Mean age at discharge (days)	24.4	-		
Feeding				
Exclusively breastfed	-	38		
Partial breastmilk	-	31		
Formula	-	17		

 $^{\mathrm{a}}\mathsf{P}\mathsf{arent}\text{-}\mathsf{attend}\mathsf{ant}$ total includes all parents involved in family-centered care of the newborn

Parents and family members were willing to participate in trainings and provide essential care to infants in the NICU. Training session 1 was conducted during study enrollment, and therefore all participating parent-attendants completed training session 1. While only 50% of parentattendants (167/333) completed all 4 FCC training sessions, 95% (316/333) completed sessions 1 and 2, required for all participants; 75% (249/333) completed session 4 which covered preparation for discharge and care at home; and 60% of the total participating parent-attendants (200/333) completed session 3 which focused on KMC. Most parentattendants were able to participate in the care of their

Table 3 Characteristics of NICU parent-attendants and newborns



infants in the NICU by completing the specified FCC activities daily throughout the study period.

Observed compliance rates were over 96% for 5 of 10 FCC parent-attendant activities, and 60 to 78% for the remaining 5 activities. (Fig. 3) The newborn care activities that were monitored were positioning (74% compliance) and cleaning of a soiled infant (80% compliance). During the first two months of FCC implementation, parentattendant compliance with key program activities was directly observed by staff nurses (Fig. 3). Rates of compliance of the 10 essential activities varied widely, with some activities showing 100% compliance in both months (removal of accessories and removal of footwear), while others showed improvement from June 2016 to July 2016 (personal hygiene, handwashing duration, cleaning infant, and use of correct breastmilk expression technique). Notably, several activities showed a decrease in compliance, including handwashing prior to entering the NICU, following handwashing steps, and proper positioning of the infant.

Acceptability of the FCC intervention to healthcare providers was measured by the percentage of all participating healthcare providers who participated in conducting parent-attendant training sessions after being sensitized to the program. Provider data were collected on a quarterly basis. The percentage of healthcare providers conducting parent-attendant trainings increased steadily during the study period, with more than 50% of healthcare providers participating in training parentattendants during 2017 (Fig. 4).

Discussion

Of the 4 million newborn deaths each year, 99% are in low- and middle-income countries [32]. In India, neonatal deaths make up three-quarters of infant deaths and almost half of those deaths occur in the first two days of life [33]. Up to 50% of these deaths could be prevented by implementing health facility-based interventions [34]. Facility-based newborn care is therefore a key strategy for improving survival of newborns in LMICs [4]. The current state of NICU care in lower-income countries presents challenges in ensuring children are not separated from their parents against their will. This formative study describes the implementation, feasibility, and acceptability of an FCC model implemented in an urban NICU at a tertiary hospital in New Delhi, India. We found that FCC was feasible to implement in this setting and the program was acceptable to participating parents, family members, and healthcare providers.

The family visiting policy in the NICU was favorable at the study facility. The hospital policy at the time of the study allowed either the mother or father to be present in the NICU without time restrictions, but was limited to one person at a time to avoid overcrowding. In the uncommon instance when the mother or father were not available, an alternate attendant from the family was allowed. Siblings were not allowed.

The hospital philosophy and strategic priorities relating to FCC improved gradually as evidence was generated that an FCC approach when practiced in the NICU does no harm and is beneficial to newborns. The hospital leadership has acknowledged that the FCC approach to NICU care improves newborn outcomes, increases parent satisfaction, and is consistent with ethical principles for the provision of medical care.

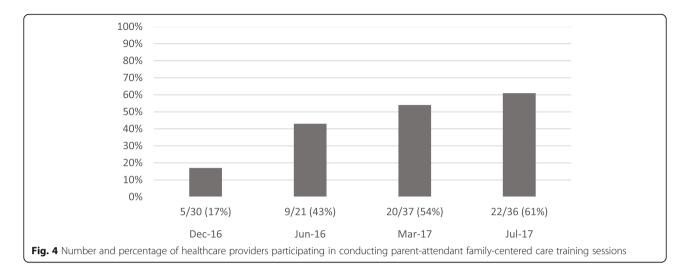
Healthcare provider sensitization and buy-in were key to driving implementation and participation in the FCC intervention. Through iterative learning during implementation we learnt that training only parent-attendants was not sufficient. Parents were already onboard, waiting to be involved in their own baby's care in NICU. The



bigger challenge was overcoming the conventional mindset of healthcare providers that assume a position of commanding authority in the traditional providercentered care model. Psychosocial and tangible support and education offered to participating family members depends strongly on engaged healthcare providers [35, 36]. Healthcare providers played an important role in this program and their buy-in was essential for skillbuilding and engagement of parents and family members. Acceptance of the program improved over time, as shown by the steady increase in the proportion of healthcare providers who conducted parent-attendant training sessions throughout the study. The proportion of healthcare providers who received sensitization training did not increase significantly in the second half of the study period. We attribute this increase in healthcare providers that conducted parent-attendant trainings to greater staff familiarity and confidence in the FCC program that led to increased acceptance and participation by healthcare providers.

Recent studies of FCC implementation have found that this approach results in increased provider satisfaction and job performance, although the immediate impact of the intervention has been found to present challenges for nurses and healthcare providers, such as increased time away from patient care, difficulty in coordinating communication, and increased time spent on supporting and communicating with parents [18, 37-39]. While FCC is intended to decrease provider work burden through work sharing with parents and family members, this study did not specifically assess the impact of this intervention on provider satisfaction, stress levels, and burnout. Our results indicate that healthcare providers found this intervention acceptable and feasible to conduct; however, more research is needed to assess the impact of FCC on healthcare providers in this setting.

Most research on the implementation of FCC models has focused on the experience of and benefits to parents and family members participating in the intervention [31]. In the present study, parents found FCC acceptable and feasible as shown by the high participation rates, high rates of training completion, and high compliance with program activities. Parent and family member participation was highest in the first two training sessions of the program. These sessions were mandatory for participants and study findings indicate that almost all participants completed these trainings. Although session 4 was not mandatory, it covered content preparing participating parents and family members to care for infants at home after discharge from the unit and presents a key part of the FCC model. One of the goals of FCC is to build parent and family skills in caring for small and sick newborns during inpatient care and to carry these skills on to care at home to maintain a continuum of care.



The final training session is a key part of the FCC model and has the potential to impact long-term health outcomes for newborns. A more in-depth study of the impact of FCC on parent caregiving skills post-discharge and the impact of this on health outcomes is needed.

Early adoption and sustained demonstration of desired activities is an indication of acceptability of the intervention and impact on behaviors. The overall compliance rates for the FCC activities were over 90%. Low compliance rates for particular FCC activities suggest either greater challenges for parents and family members or lower acceptability of these activities. Compliance with handwashing protocols was lower during the second month of observation than at the beginning of the study period, suggesting that this element may be less acceptable to parents and may make sustained implementation of this intervention challenging. Although not the primary outcome of this study, the decrease in compliance with certain activities may indicate parent-attendant fatigue, provider fatigue, or a particularly challenging activity for parents.

Given the required strong focus on handwashing and infection prevention for newborns in hospital settings, the relatively lower compliance with handwashing is an important finding of this evaluation. While the benefits of infection prevention including hand hygiene are significant and demonstrable [40], achieving high rates of compliance by parent caring for newborns remains an obstinate challenge for many hospitals and health systems. Data on hand hygiene practices is lacking for parents caring for newborns in hospital settings. Estimates from various hospital settings for healthcare workers report initiation of hand hygiene less than 50% of the time they should [41]. Additional research is needed to examine the challenges of hand hygiene protocols for parents caring for inpatient small and sick newborns in this setting and whether higher compliance rates are achievable. Low compliance may be a result of low acceptability or the challenge of integrating several new skills over a short period of time for participating parents and family members.

Efforts to sustain the fidelity of the FCC intervention were focused on the healthcare providers. The sensitization sessions and training directed to provide psychosocial and tangible support to parent-attendants led by experienced healthcare providers were scheduled regularly as new staff rotate into the NICU. A roster of trained healthcare providers was maintained and these providers were routinely scheduled for the daily parentattendant trainings. The senior nursing officer in the NICU oversaw all FCC sensitization and training activities with support from the NICU medical director.

During the onset of the COVID-19 pandemic in March 2020, practice of FCC in the NICU had a setback. Parent-attendant entry to the NICU was restricted until symptom screening and testing became available. Implementation of FCC has been maintained with appropriate COVID-19 transmission prevention measures in place. There remains an indispensable need for FCC, including the infection prevention training component.

This model of FCC is currently being scaled in India at sites across the country, which will lead to additional learning about the implementation process and the feasibility and acceptability of this approach within different healthcare settings in India and other contexts. Initial findings show that to date, 85 districts have implemented FCC, reaching over 13,000 mothers and family members. Eighty-six percent of newborns below 2000 g received KMC and exclusive breastfeeding; 75% continued to benefit from KMC at home; and post-discharge mortality was reduced from 7 to 3% [29]. The present evaluation offers several opportunities for further study, including the need for a more in-depth assessment of the impact of FCC on newborn health outcomes and post-discharge care, as well as additional study of the impact of FCC on healthcare providers. In addition, documenting the implementation experience and lessons learned across a variety of healthcare settings and geographies would offer valuable tools to help other LMICs in designing implementation models tailored to their context [31]. These efforts are especially timely as this model of FCC creates a paradigm shift in the hospital treatment of sick newborns in India and potentially other LMICs that ensures a child is not separated from his or her parents against their will.

Limitations

The generalizability of the findings to other Indian and international contexts has limitations. This intervention was implemented in an urban tertiary level NICU at a publicly supported hospital in New Delhi, and therefore these results may not be representative of all neonatal care facilities in India, especially in rural settings, or at private fee-for-service hospitals. Based on a 2011 review of NICU function, use, and staffing in eight Indian states [4], the NICU in the current study is mid-sized, and infants participating had a longer median stay compared with that of other Indian NICUs. The transferability of these results may in some part depend on the availability of prerequisite infrastructure, such as conference rooms to provide educational training sessions and adequate number of NICU beds for single occupancy. Overall, the high levels of feasibility and acceptability of the FCC approach by parent-attendants and healthcare providers suggests that introduction of the model with local adaptation of the training materials for parent-attendants and healthcare providers and small infrastructure investments is warranted in settings with appropriate monitoring.

This study used direct observation of parent-attendant compliance with key activities, which was conducted only during the first 2 months of implementation; therefore, this may reflect a wash-out period effect as parentattendants and healthcare providers became sensitized to the intervention and more familiar with program activities and concepts. In addition, while this study allowed for infants to be cared for by multiple parents or family members, complete data were collected only for the primary parent-attendant. This may have resulted in continuity issues in the care of the infant, and the data used in the present analysis may therefore not be fully representative of all caregivers who participated in the study. Finally, this evaluation was limited to quantitative data and analyses on acceptability and feasibility; a qualitative assessment of this model is published separately [42]. Therefore, some of the nuance and context around the implementation of the FCC intervention may not be captured in this evaluation.

Conclusions

FCC was feasible to implement in the NICU setting and the program was acceptable to participating parentattendants and healthcare providers. Parents participated in trainings conducted by NICU providers and engaged in essential care to their infants on a day-to-day basis in the NICU. The FCC program establishes a standard care approach and behavior norms for healthcare providers that direct psychosocial and tangible support to parentattendants so that a child is not separated from his or her parents against their will while receiving advanced care in the NICU. Expanding this intervention with monitoring across a range of NICUs, including in more rural settings, will be key to inform scaling of the FCC model in India and other LMICs.

Abbreviations

FCC: Family-centered care; KMC: Kangaroo mother care; LMICs: Lowermiddle-income countries; NICU: Neonatal intensive care unit; RML: Ram Manohar Lohia

Acknowledgements

The authors would like to acknowledge the mothers, healthcare providers, and facility leadership in the study facility, without whose cooperation this study would not have been possible. The authors would also like to acknowledge the support of project coordinator Ravleen and the encouragement and technical support of Every Preemie—SCALE, a collaboration of the Global Alliance of Prematurity and Stillbirth (GAPPS), the American College on Nurse Midwives (ACNM), and Project Concern International (PCI).

Authors' contributions

The second author named is the corresponding author. Contribution to the paper: Conceptualization: AM; Methodology: AM, JAL, MS, HK; Investigation: AM, ES, RW; Formal Analysis and Data Interpretation: JAL, MS and AM; Writing – Original Draft: MS and JAL; Writing – Review & Editing: JAL, AM; Funding: JAL, AM, HK. All authors read and approved the final manuscript.

Funding

The analysis and manuscript preparation for this study was made possible by the generous support of the American people through the United States Agency for International Development (USAID), under the terms of the Cooperative Agreement AID-OAA-A-14-00049. The contents are the responsibility of the authors and do not necessarily reflect the views of USAID or the United States Government. The Norway India Partnership Initiative supported salaries for two project staff who collected data for the study. The funders had no role in the study design, data collection and analysis, decision to publish, or preparation of the manuscript. Additional support was provided by the Global Alliance to Prevent Prematurity and Stillbirth (GAPPS) to complete the manuscript and publication process.

Availability of data and materials

The datasets used and analyzed during the current study are available from the corresponding author on reasonable request.

Declarations

Ethics approval and consent to participate

Consent and Incentives. Verbal consent was approved by the Ethics Committee and was obtained from all parent-attendants and healthcare providers participating in the study prior to data collection. We obtained verbal consent in their preferred language to avoid any potential perceived intimidation by requesting a signature, and informed them that their participation would be voluntary and there would be no professional or personal consequences nor benefits of participation. Mothers were given the option to read or hear their consent form according to their literacy level. To avoid possible coercion, no financial incentives were provided. **IRB.** The study met international ethics requirements and was approved by the RML Hospital New Delhi Ethics Committee, RML Hospital, New Delhi, India, and Quorum Review IRB, Global Alliance to Prevent Prematurity and Stillbirth (GAPPS), Lynnwood, WA, USA (No. 33218).

Consent for publication

Not applicable.

Competing interests

The authors declare that they have no competing interests.

Author details

¹Ram Manohar Lohia Hospital (RML) Hospital, New Delhi, India. ²Global Alliance to Prevent Prematurity and Stillbirth (GAPPS), 19009 33rd Avenue W, Suite 200, Lynnwood, WA 98036, USA. ³Vridhi Project, New Delhi, India.

Received: 6 December 2020 Accepted: 2 April 2021 Published online: 13 April 2021

References

- Pisoni C, Garofoli F, Tzialla C, Orcesi S, Spinillo A, Politi P, et al. Risk and protective factors in maternal–fetal attachment development. Early Hum Dev. 2014;90:S45–6. https://doi.org/10.1016/S0378-3782(14)50012-6.
- Raiskila S, Axelin A, Rapeli S, Vasko I, Lehtonen L. Trends in care practices reflecting parental involvement in neonatal care. Early Hum Dev. 2014; 90(12):863–7. https://doi.org/10.1016/j.earlhumdev.2014.08.010.
- Lee S, O'Brien K. Parents as primary caregivers in the neonatal intensive care unit. CMAJ. 2014;11(186):845–7.
- Neogi SB, Malhotra S, Zodpey S, Mohan P. Assessment of special care newborn units in India. J Health Popul Nutr. 2011;29(5):500–9.
- Levin A. Humane neonatal care initiative. Acta Paediatr. 1999;88(4):353–5. https://doi.org/10.1080/08035259950169657.
- Bastani F, Abadi TA, Haghani H. Effect of family centered care on improving parental satisfaction and reducing readmission among premature infants: a randomized controlled trial. J Clin Diagnostic Res. 2015;9(1):4–8.
- Ortenstrand A, Westrup B, Brostrom EB, Sarman I, Akerstrom S, Brune T, et al. The Stockholm neonatal family-centered care study: effects on length of stay and infant morbidity. Pediatrics. 2010;125(2):e278–85. https://doi. org/10.1542/peds.2009-1511.
- Verma A, Maria A, Pandey RM, Hans C, Verma A, Sherwani F. Familycentered care to complement care of sick newborns: a randomized controlled trial. Indian Pediatr. 2017;54(6):455–9. https://doi.org/10.1007/ s13312-017-1047-9.
- O'Brien K, Bracht M, Macdonell K, McBride T, Robson K, O'Leary L, et al. A pilot cohort analytic study of family integrated care in a Canadian neonatal intensive care unit. BMC Pregnancy Childbirth. 2013;13(Suppl 1):S12.
- Jones H, Santamaria N. Physiological benefits to parents from undertaking skin-to-skin contact with their neonate, in a neonatal intensive special care unit. Scand J Caring Sci. 2017;32(3):1012–7. https://doi.org/10.1111/scs.12 543.
- Maria A, Dasgupta R. Family-centered Care for Sick Newborns: a thumbnail view. Indian J Community Med. 2016;41(1):11–5. https://doi.org/10.4103/ 0970-0218.170957.
- Flacking R, Lehtonen L, Thomson G, Axelin A, Ahlqvist S, Moran VH, et al. Closeness and separation in neonatal intensive care. Acta Paediatr. 2012; 101(10):1032–7. https://doi.org/10.1111/j.1651-2227.2012.02787.x.
- Committee on Hospital Care. American Academy of Pediatrics. Familycentered care and the pediatrician's role. Pediatrics. 2003;112(3 Pt 1):691–7. https://doi.org/10.1542/peds.112.3.691.
- Healthy People 2020. Maternal, infant, and child health. Office of Disease Prevention and Health Promotion 2018. https://www.healthypeople.gov/202 0/topics-objectives/topic/maternal-infant-and-child-health/objectives. Accessed 10 June 2020.
- Stange KC, Nutting PA, Miller WL, Jaén CR, Crabtree BF, Flocke SA, et al. Defining and measuring the patient-centered medical home. J Gen Intern Med. 2010;25(6):601–12. https://doi.org/10.1007/s11606-010-1291-3.
- Institute of Medicine Committee on Quality of Healthcare in America. Crossing the Quality Chasm: A New Health System for the 21st Century. 2001. http://www.nationalacademies.org/hmd/~/media/Files/Report Files/2 001/Crossing-the-Quality-Chasm/Quality Chasm 2001 report brief.pdf. Accessed 10 June 2020.

- Benzies KM, Aziz K, Shah V, Faris P, Isaranuwatchai W, Scotland J, et al. Effectiveness of Alberta family integrated care on infant length of stay in level II neonatal intensive care units: a cluster randomized controlled trial. BMC Pediatr. 2020;20(1):535. https://doi.org/10.1186/s12887-020-02438-6.
- Hei M, Gao X, Li Y, Gao X, Li Z, Xia S, et al. Family Integrated Care for Preterm Infants in China: A Cluster Randomized Controlled Trial. J Pediatr. 2021;228:36–43.e2.
- Ramezani T, Shirazi ZH, Sarvestani RS. Moattari, M. (2014). Family-centered care in neonatal intensive care unit: a concept analysis. Int J Community Based Nurs Midwifery. 2014;2(4):268–78.
- Gooding JS, Cooper LG, Blaine AI, Franck LS, Howse JL, Berns SD. Family support and family-centered care in the neonatal intensive care unit: origins, advances, impact. Semin Perinatol. 2011;35(1):20–8. https://doi.org/1 0.1053/j.semperi.2010.10.004.
- Araki S, Saito T, Ichikawa S, Saito K, Takada T, Noguchi S, et al. Family-centered care in neonatal intensive care units: combining intensive care and family support. J UOEH. 2017;39(3):235–40. https://doi.org/10.7888/juoeh.39.235.
- Mann D. Design, implementation, and early outcome indicators of a new family-integrated neonatal unit. Nurs Womens Health. 2016;20(2):158–66. https://doi.org/10.1016/j.nwh.2016.01.007.
- De Bernardo G, Svelto M, Giordano M, Sordino D, Riccitelli M. Supporting parents in taking care of their infants admitted to a neonatal intensive care unit: a prospective cohort pilot study. Italian J Pediatr. 2017;43(1):36. https:// doi.org/10.1186/s13052-017-0352-1.
- Jones H, Santamaria N. An observational cohort study examining the effect of the duration of skin-to-skin contact on the physiological parameters of the neonate in a neonatal intensive special care unit. Adv Neonat Care. 2018;18(3):208–14.
- Maree C, Kekana P, van der Walt C, Yazbek M, Leech R. Quality improvement initiative for family-centered care in the neonatal intensive care unit of a tertiary hospital in South Africa. J Perinat Neonat Nur. 2017; 31(3):274–80. https://doi.org/10.1097/JPN.00000000000274.
- Shirazi ZH, Sharif F, Rakhshan M, Pishva N, Jahanpour F. Lived experience of caregivers of family-centered care in the neonatal intensive care unit: evocation of being at home. Iranian J Pediatr. 2016;26(5):e3960.
- Balbino FS, Balieiro MMFG, Mandetta MA. Measurement of family-centered care perception and parental stress in a neonatal unit. Rev Lat-Am Enferm. 2016;24(0):e2753.
- Lawn JE, Gravett MG, Nunes TM, Rubens CE, Stanton C. Global report on preterm birth and stillbirth (1 of 7): definitions, description of the burden and opportunities to improve data. BMC Pregnancy Childbirth. 2010; 10(Suppl 1):S1.
- Sudan P, Jhalani M, Gurnani V, et al. Family participatory Care in India: a gateway to nurturing small and sick newborns. 2018. http://nurturing-care. org/resources/nurturing-care-case-study-india.pdf. Accessed 10 June 2020.
- Ministry of Health and Family Welfare. Facility Based Newborn Care Operational Guide: Guidelines for Planning and Implementation. 2011. http://www.nihfw.org/Doc/Facility%20Based%20Newborn%20Care%2 0(FBNC)%20Operational%20Guide%20Guidelines%20for%20Planning%20a nd%20Implementation.pdf. Accessed 10 June 2020.
- Durairaj A, Litch JA, Robb-McCord J. Family participation in the Care of the Inpatient Newborn. In: Litch JA, Robb-McCord J, Kak L, editors. Do no harm technical brief series. USAID, PCI, GAPPS, ACNM; 2018. https://www. everypreemie.org/wp-content/uploads/2018/11/DNH_TechBrief_FamilyPa rticipation_11.17.18Final.pdf. Accessed 10 June 2020.
- Lawn JE, Cousens S, Zupan J. Lancet neonatal survival steering team. 4 million neonatal deaths: when? Where? Why? Lancet. 2005;365(9462):891– 900. https://doi.org/10.1016/S0140-6736(05)71048-5.
- UNICEF Data: Monitoring the situation of children and women. UNICEF, N Y https://data.unicef.org/country/ind/. Accessed 28 December 2020.
- Darmstadt GL, Bhutta ZA, Cousens S, Adam T, Walker N, de Bernis L, et al. Evidence based, cost effective interventions: how many newborn babies can we save? Lancet. 2005;365(9463):977–88. https://doi.org/10.1016/S0140-6736(05)71088-6.
- Toivonen M, Lehtonen L, Löyttyniemi E, Ahlqvist-Björkroth S, Axelin A. Close collaboration with parents intervention improves family-centered care in different neonatal unit contexts: a pre–post study. Pediatr Res. 2020;88(3): 421–48. https://doi.org/10.1038/s41390-020-0934-2.
- Hall SL, Hynan MT, Phillips R, Lassen S, Craig JW, Goyer E, et al. The neonatal intensive parenting unit: an introduction. J Perinatol. 2017;37(12):1259–64. https://doi.org/10.1038/jp.2017.108.

- van den Berg J, Bäck F, Hed Z, Edvardson D. Transition to a new neonatal intensive care unit: positive effects on staff working environment and how the physical environment facilitates family-centered care. J Perinat Neonat Nur. 2017;31(1):75–85. https://doi.org/10.1097/JPN.00000000000232.
- Coats H, Bourget E, Starks H, Lindhorst T, Saiki-Craighill S, Curtis JR, et al. Nurses' reflections on benefits and challenges of implementing familycentered care in pediatric intensive care units. Am J Crit Care. 2018;27(1):52– 8. https://doi.org/10.4037/ajcc2018353.
- Cooper LG, Gooding JS, Gallagher J, Sternesky L, Ledsky R, Berns SD. Impact of a family-centered care initiative on NICU care, staff and families. J Perinatol. 2007;27:32–7.
- Narayana I, Litch JA, Ram P. Safe and effective infection prevention for inpatient newborn. In: Litch JA, Robb-McCord J, Kak L, editors. Do no harm technical brief series. USAID, PCI, GAPPS, ACNM; 2017. https://www. everypreemie.org/wp-content/uploads/2017/07/InfectionPrevention_7.6.17. pdf. Accessed 10 June 2020.
- Centers for Disease Control and Prevention. Hand Hygiene in Health Care Settings. 2016. https://www.cdc.gov/handhygiene/science/index.html. Accessed 8 June 2020.
- Sarin E, Maria A. Acceptability of a family-centered newborn care model among providers and receivers of care in a public health setting: a qualitative study from India. BMC Health Serv Res. 2019;19(1):184. https:// doi.org/10.1186/s12913-019-4017-1.

Publisher's Note

Springer Nature remains neutral with regard to jurisdictional claims in published maps and institutional affiliations.

Ready to submit your research? Choose BMC and benefit from:

- fast, convenient online submission
- thorough peer review by experienced researchers in your field
- rapid publication on acceptance
- support for research data, including large and complex data types
- gold Open Access which fosters wider collaboration and increased citations
- maximum visibility for your research: over 100M website views per year

At BMC, research is always in progress.

Learn more biomedcentral.com/submissions

