RESEARCH

Open Access

Growth management and prevalence of underweight of indigenous children (*Orang Asli*) in Peninsular Malaysia: a clinical audit

Chii-Chii CHEW^{1*}, Hasni-Adha IBRAHIM¹, Venugopalan K. BALAN³, Nor-Azizah ABD-AZIZ³, Hooi-Meng PUAH³ and Amar-Singh HSS^{1,2}

Abstract

Background: Most indigenous people (*Orang Asli* in Peninsular Malaysia) live in poverty, and their children are at risk of growth problems due to nutrition deficiency. Routine health and growth assessments are essential to identify these children. This clinical audit aimed to determine the growth management of indigenous children and the prevalence of underweight among these children in Perak state, Malaysia.

Methods: A clinical audit was conducted in 2016 after obtaining consensus from stakeholders for audit criteria, forms, and procedures. All weight-for-age growth charts of *Orang Asli* children aged 2 and below were sampled for retrospective audit. This audit excluded children who required special needs. Growth charts were examined against audit criteria: (i) quality of growth chart plotting (charts were not plotted, incompletely plotted, or incorrectly plotted), (ii) presence of underweight, and (iii) appropriateness of action taken (appropriate or inappropriate action) according to local standard operating policies. Eligible auditors were first trained using simulated growth charts.

Results: Out of 1329 growth charts audited, 797 (60%) growth charts were correctly plotted, 527 (39.7%) were incompletely or incorrectly plotted, and five (0.3%) were not plotted. Overall, 40.0% of the growth chart was plotted incorrectly or completely not plotted. 550 (41.4%) children were found to be underweight, and 71.5% of them received inappropriate care management. Where growth charts were correctly plotted, 283 children were identified with underweight problems, and 194 (68.6%) of them received inappropriate care. For growth charts that were plotted incompletely or incorrectly, 267 children were identified as having underweight problems, and 199 (74.5%) received inappropriate care. The growth status of 265 (19.9%) children was unable to be determined due to incomplete plotting.

Conclusion: Approximately 40% of indigenous *Orang Asli* children aged 2 years and under were underweight, and most of them received inappropriate care.

Keywords: Indigenous population, Growth, Malnutrition, Clinical audit, Growth charts, Child, Child nutrition disorders

*Correspondence: chiichii.crcperak@gmail.com

¹ Clinical Research Centre Perak, Hospital Raja Permaisuri Bainun, Ministry of Health, Level 4, Ambulatory Care Centre (ACC), Jalan Raja Ashman Shah, 30450 Ipoh, Perak, Malaysia

Full list of author information is available at the end of the article



Introduction

Underweight (i.e., weight-for-age less than -2SD) is one of the most common growth problems among children in disadvantaged populations, and it is usually attributed to a lack of nutrition, repeated infections, and poverty [1]. Nutrition deficiencies are prevalent in developing countries among children aged 6 months to 2 years, mainly

© The Author(s) 2022. **Open Access** This article is licensed under a Creative Commons Attribution 4.0 International License, which permits use, sharing, adaptation, distribution and reproduction in any medium or format, as long as you give appropriate credit to the original author(s) and the source, provide a link to the Creative Commons licence, and indicate if changes were made. The images or other third party material in this article are included in the article's Creative Commons licence, unless indicated otherwise in a credit line to the material. If material is not included in the article's Creative Commons licence and your intended use is not permitted by statutory regulation or exceeds the permitted use, you will need to obtain permission directly from the copyright holder. To view a copy of this licence, visit http://creativecommons.org/licenses/by/4.0/. The Creative Commons Public Domain Dedication waiver (http://creativecommons.org/publicdomain/zero/1.0/) applies to the data made available in this article, unless otherwise stated in a credit line to the data.

due to early weaning, delayed introduction of complementary foods, poor diet, and severe or frequent infections [2]. In 2015, the WHO estimated that nearly 170 million children across the world were underweight, and that the prevalence was predicted to decline to 113.4 million from 1990 to 2015. A similar reduction trend was predicted in developing countries, where a reduction of 30.2 to 19.3% of underweight children was estimated [3]. Despite this improvement, large segments of the marginalised populations in developing countries still have malnutrition and poverty-related diseases [4].

One of the most marginalised populations in Peninsular Malaysia is the indigenous people, also known collectively as the *Orang Asli*. The majority live below the poverty line with a mean household income of below RM 194 (approximately USD 58.02) per month [5]. This has long been associated with the problem of childhood malnutrition [6]. The prevalence of underweight among *Orang Asli* children under 5 years of age ranged from 32.7 to 65% [7–12], with an even higher prevalence of underweight (78 to 95%) being noted in the *Temuan and Mahmeri* tribes reported by Shasikala, S et al. [13]. The proportions of children who were severely underweight (Z-scores < -3 SD) and moderately underweight (-3SDZ < scores < -2SD) were 18.4 and 30.3%, respectively [7].

The *Orang Asli* population in Malaysia is distributed in the states of Pahang (67,506; 37.9%), followed by Perak (53,299; 29.9%), Selangor (17,587; 9.9%), Kelantan (13,457; 7.6%), Johor (13,139; 7.4%) and Negeri Sembilan (10,531, 5.9%) [14]. Given the substantial proportion of the *Orang Asli* population in Perak and the lack of research on the growth status of *Orang Asli* children in this state (most such studies were conducted in Pahang state [7, 9, 12, 15–17]), the prevalence of underweight in this state needs to be investigated.

The World Health Organization's (WHO) Child Growth Standards, also known as growth charts, are an effective paediatric toolkit for characterising the physiological growth of children from birth to 5 years old. A child with normal growth will follow the trend parallel to the median and z-score on the growth chart. If a child has a real or potential growth problem, the growth line will either cross the z-score line, show a sharp incline or decline, or remain flat (stagnant) [18, 19]. Early detection of growth problems is important to ensure appropriate referral, treatment, and intervention can be introduced early to reduce morbidity and mortality in children [20]. Growth charts can only serve their function of monitoring children's growth when health care providers are able to conduct anthropometric measurements and plot them on the appropriate growth charts correctly [19]. Therefore, apart from determining the prevalence of underweight, the ability of healthcare providers to plot growth charts is crucial and has to be determined.

In addition, studies suggest that the ability to access healthcare services and resources in sustaining the health of a community should not be shouldered by the recipient (or patients), but also cover the dimensions of the providers who deliver health services to the recipient [21, 22]. Therefore, the healthcare providers entrusted with the responsibility of *Orang Asli* children's growth management have to be assessed. This study aims to evaluate growth management and the prevalence of underweight among indigenous (*Orang Asli*) children under 2 years of age in the Perak state of Malaysia.

Method

Study setting

This cross-sectional study was conducted from June to November 2016 at the primary care and mobile health clinics located in 7 out of 10 districts in Perak, Malaysia. These clinics consist of Primary Health Clinics (*Klinik Kesihatan*), Rural Clinics (*Klinik Desa*), Mother-and-Child Health Clinics (*Klinik Kesihaan Ibu dan Anak*), and *Orang Asli* Mobile Clinics (*Klinik Bergerak Orang Asli*) which are frequently visited by the *Orang Asli community* for primary care, dental care, maternal and child's health care [23].

Standard care of growth assessment

The maternal and child health monitoring programmes have been started since the 1950's in all health clinics distributed across Malaysia, and this service has been expanded progressively to meet the current needs [23]. Children aged 0 to 6 years old have access to free child health care services in all government-funded health clinics in Malaysia. All newborns and children, that attend the clinics, undergo continuous growth assessment monitoring and health screening. Their details are recorded in the registry at government-funded health clinics nearest to them. The children's caregivers (usually the parents) are given a 'Parent Child Health Record Book' that also contains growth and monitoring details [24].

At each appointment visit to the clinic, the attendance of the children is recorded in the clinic registry. The 'Parent Child Health Record Book' is obtained from the caregivers, and the 'Clinic Child Health Record' kept in the clinic is traced. The children's anthropometric measurements were conducted and charted on the intended growth charts (weight-for-age, length/height-for-age, weight-for-length, and BMI-for-age). The measurements are recorded in the 'Parent Child Health Record Book' as well as 'Clinic Child Health Record' in the clinic. The growth status is evaluated, determined, and documented. Caregivers are interviewed by the healthcare providers (HCPs) for the children's nutrition intake, immunisation status, growth and development, and current health and social problems, if any. HCPs will then perform a physical examination and evaluate the general children's response and development.

If there are any growth problems discovered during the routine health screening, the child will be referred to a medical officer by the nurse. Subsequently, a referral will be made by the medical officer to other HCPs including a dietitian, nutritionist, paediatrician, or family medicine specialist, if necessary, for further treatment. If a growth problem is detected by the medical officer, the child will be referred directly to the respective HCPs for further action.

In addition, home visits (if required) and counselling for the family of the affected child will be conducted to explore the home environment as well as teach the caregivers proper feeding techniques for the child. The next appointment is then given to the caregivers at a closer date for more frequent growth monitoring of the affected child.

If there is no growth problem, the child will receive immunization appropriate for age. All mothers will be given health education on children's growth (Fig. 1) [20, 24].

Audit standard and criteria

A meeting with stakeholders, which included the state Deputy Director of Public Health, Senior Paediatrician, State Head Matron, Medical Officers, and Nutritionist, was conducted to obtain a consensus in regard to the audit criteria and standards before the commencement of the audit. The audit criteria were set based on current growth management guidelines that all growth charts must be correctly and completely plotted. Children detected as underweight should be managed with appropriate growth management [24]. For this audit, we decided to audit only the growth status of the children; the children's developmental status was not audited.

Given the high prevalence of underweight *Orang Asli* children [25], and the aim of 'weight-for-age' growth charts is to assess underweight or severely underweight young children [19], the stakeholders agreed to only audit 'weight-for-age' growth charts of all *Orang Asli* children less than 2 years of age for correctness and completeness of growth chart plotting, and the appropriateness of growth management for *Orang Asli* children who were underweight.

Instruments and training for data collections

An audit form was created to collect information about the children's age and to assess growth chart plotting and appropriateness of growth management of children with underweight problem. A total of 29 senior nurses who have been working at the mother-and-child health unit in the primary care health clinics located in Perak State were identified as auditors. They were invited for a training session to learn the auditing procedure. Simulated 'Clinic Child Health Record' and growth charts were used for training. In addition, an audit instruction guide was created to instruct auditors on the audit method and audit form completion.

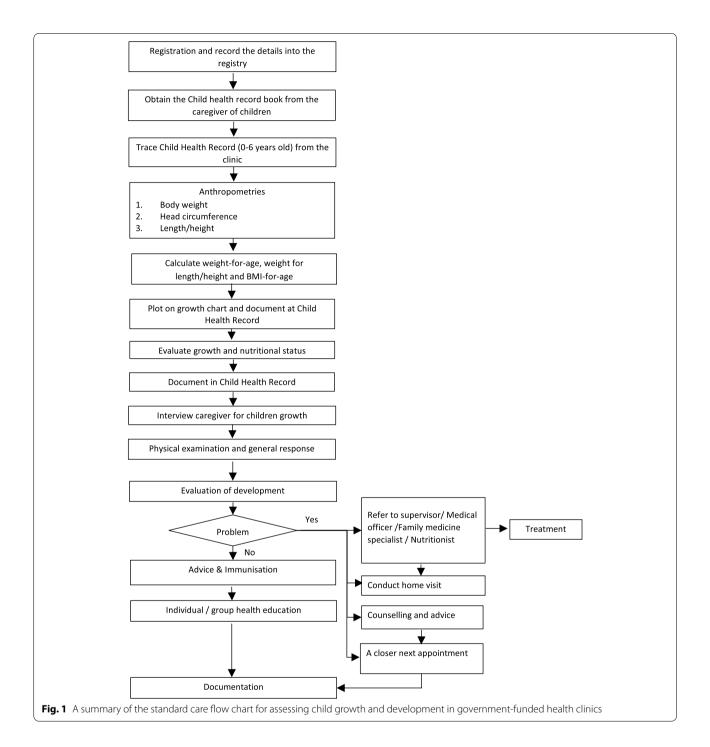
Sampling Method & Subject Population

To minimize measurement bias, auditors were assigned to conduct cross-district auditing; as such they were not auditing the clinics they worked at. A formal letter to inform the health district officers about this audit was issued a week before the audit began. On the day of the audit, after excluding the growth charts of children with intellectual impairment, developmental delay, children born prematurely (less than 37 weeks), and children with other disabilities (cerebral palsy, dysmorphism, spina bifida) and chronic diseases (e.g., thalassemia, congenital heart disease), 'weight-for-age' growth charts of Orang Asli children aged 24 months or less and their 'Clinic Child Health Record' were all sampled for the audit. All growth charts obtained were compared with a registry of Orang Asli children to ensure that the number of children audited tallied.

Method of data collection

The number of children's visits to the clinic for growth monitoring that were documented in the 'Clinic Child Health Record' was compared against the registry to ensure that the measurements in the records tallied with the number of visits. The correctness and completeness of the 'weight-for-age' growth charts plotted were crosschecked with the anthropometry measurements stated in the 'Clinic Child Health Record' at the clinic. Operational definitions were as follows: -

- a. 'Correctness' of plotting was defined as the weight measurements in kilograms (kg), up to one decimal place, plotted accurately for the age and on the right chart (male or female growth chart respectively).
- b. 'Completeness' of plotting a chart was considered when all weight measurements were plotted on the growth chart without any missing points. For instance, ten measurements corresponded to ten points plotted on the growth chart. A missing point is defined as a measurement that was performed and documented in the 'Child Health Record' but was not plotted on the growth chart. Any missing point

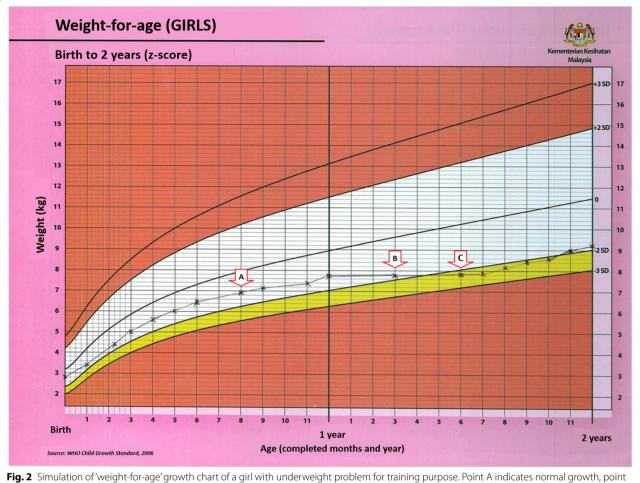


detected will be considered a growth chart that was 'incompletely plotted'.

c. 'Completely not plotted' is defined as the situation where all the measurements were not plotted on the growth chart.

The growth charts were examined for normal growth trend or underweight problem (crossing a-2 z-score

line, sharp incline or decline in the growth line, or flat growth line). Simulations of "weight-for-age" of a girl (Fig. 2) and a boy (Fig. 3) with normal growth and underweight problems were prepared for the auditors during the training session so as to standardize auditing for data collection. In the following situations, a decision was made about the growth chart according to the data available: -



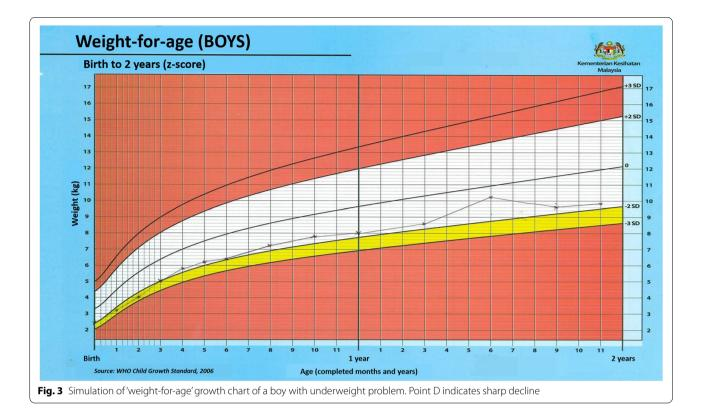
B indicates flat growth line even it is within ± 2 z-score, and point C indicates crossing a – 2 z-score line

- i. Missing of one point or incorrectly plotted but a measurement of anthropometry was documented in 'Clinic Child Health Record', the auditors were allowed to correct and complete the growth chart. The auditors, therefore, could determine the growth status of the child.
- ii. Completely not plotted or has many missing points or incorrectly plotted that disallow the determination of growth status, the auditors would state those cases as 'uncertain status'.

In the case where a child was identified as having an underweight problem, the child's health record was checked for appropriateness of growth management. Appropriate growth management is defined as HCPs provide suitable managements according to the children's condition. The type of management included HCPs giving caregivers an earlier follow-up appointment dates (2 to 4weeks), making referrals to the related health care providers (medical officer, nutritionist, paediatrician, or family medicine specialist), making a home visit to the family of the affected child, and/or providing them with health education. The types of management for underweight included more than one of these interventions above, depending on the child condition. If a child is detected with an underweight problem without any of these appropriate management, the case would be considered inappropriate management. The auditor would inform the health clinic manager to conduct a follow-up action for the child. The completed audit forms were then returned for data analysis.

Data analysis

The data collected was entered into the Statistical Package for Social Sciences version 20.0. The achievements of audit standards were determined by performing descriptive analysis on the number of growth charts that were not plotted, incompletely or incorrectly plotted,



children with normal growth, underweight, and those underweight cases managed with inappropriate growth management in all circumstances. Audit standards were considered not met if there were any episodes of incorrect or incompletely plotting of growth charts or inappropriate management of children who were underweight. The prevalence of underweight children was analysed by identifying the proportion of growth charts with underweight problems.

Results

A total of 1329 children were included in the analysis after excluding 2 children who were more than 24 months of age. The average age of children was 13.6 months (SD: 5.83) and they were distributed across 32 clinics in 7 districts of Perak State, Malaysia.

Audit findings

Of 1329 *Orang Asli* children, 527 growth charts were incorrectly or incompletely plotted, and five growth charts were completely not plotted. These growth charts accounted for 40.0% (n=532) of the total growth charts audited. Among these growth charts, 267 (50.2%) children's growth status was identified as underweight by the auditors, but 265 (49.8%) children's growth status was beyond the determination of the auditor and determined as 'uncertain status'. Of 267 underweight children, 199

(74.5%) were identified as having inappropriate growth management. The children categorised as having an uncertain growth status were not able to determine the appropriateness of growth management.

The growth charts that were correctly and completely plotted accounted for 797 (60.0%) children. Of those, 514 (64.5%) were categorised as normal growth, while 283 (35.5%) were found underweight. Of those who were underweight, 194 (68.6%) children were considered to have received inappropriate growth management.

Overall, the total number of underweight *Orang Asli* was 550 (41.4%), of which 393 (71.5%) of them were provided with inappropriate growth management. The summary of audit findings for the growth chart plotting quality, growth status, and appropriate growth management is shown in Fig. 4.

Of 393 (71.5%) underweight children with inappropriate management, 55.5% were not referred to the medical officer, 42.0% did not have a home visit, and 38.7% did not have the next clinic appointment scheduled timely (Table 1).

The audit results showed that less than two-thirds (60%) of the growth charts were correctly plotted and only 28.5% of the underweight children were managed with appropriate growth management. These percentages were below the standard of 100%, which means the HCPs did not achieve the standard of care (Table 2).

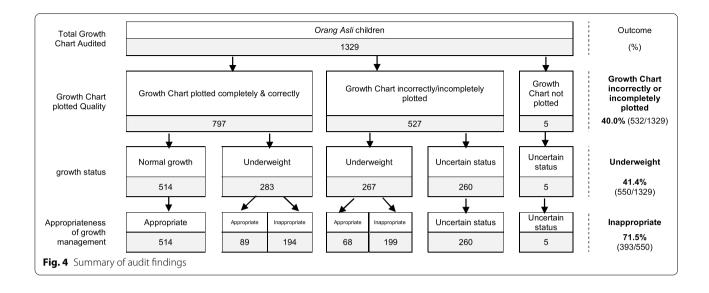


 Table 1 Types of inappropriate growth management

Variables	n (%), (<i>n</i> = 393)					
Types of inappropriate management						
Staff nurses						
No timely clinic appointment	152 (38.7)					
No referral to medical officer	218 (55.5)					
No home visit	165 (42.0)					
No health education given	105 (26.7)					
Medical officers						
No referral to nutritionist	73 (18.6)					
No referral to paediatric department	34 (8.7)					

Discussion

The evaluation of growth management of *Orang Asli* children who live in Peninsular Malaysia is important in view of the fact that malnutrition, especially underweight children, is a common problem in the *Orang Asli* population. This problem persists, as seen in a few recent reported studies [25–28], despite various measures taken by the Ministry of Health Malaysia [29–31]. This study provides an insight into the extent of inadequacy in growth management of *Orang Asli* children, and could be replicated in other regions [14]. In general, growth management

of indigenous children should be evaluated on a regular basis to identify shortcomings, if any, so that prompt intervention can be taken in time to prevent morbidity and mortality among these children.

This study showed that at least 40% of Orang Asli children were underweight by the age of 2 years. Various initiatives, including special health care services, such as the Orang Asli Mobile Clinic and community feeding for the Orang Asli children, have been specifically introduced by the Ministry of Health Malaysia to provide health service and nutrition access to the Orang Asli communities [30, 32]. Nevertheless, the high prevalence of underweight in these children remains. Similar to the findings of other studies, the prevalence of underweight problems among Orang Asli children (32.7 to 65%) [7-12] was higher than that of children in the general population (15.3%) [25]. The problem is primarily one of the poor socio-economic status of the Orang Asli populations when compared to the general population, with high hard core poverty rates [33]. The vicious cycle of underweight problems recurs when the children who have been treated in the hospital are sent back to their underprivileged environments, where their families cannot afford to buy nutritious food for them [34].

Almost 40% of the growth charts were incorrectly and incompletely plotted. This finding was a major concern

Table 2 The achievements of audit standards

Audit criteria	Total number	Number of cases met the standard	Achievement	Standard	Outcome
1. Growth chart correctly and completely plotted	1329	797	60.0%	100%	Standard not achieved
2. Orang Asli children with underweight received appropriate growth management	550	157	28.5%	100%	Standard not achieved

as the growth chart is the key step for interpreting the growth status [19]. An incorrect or incomplete plot on the growth chart would result in an inaccurate interpretation of growth status and could cause delayed intervention. This study was not planned to look at reasons for poor documentation of growth. Reasons for this need to be identified and remedied.

The audit findings showed that more than two-thirds of underweight children were associated with inappropriate growth management. The factors relating to the inability of HCPs to manage the growth of *Orang Asli* may be multifactorial; this remains to be investigated. The postulated reason for these findings could be explained via each type of growth management as follows: -

- (i) Among the underweight children with inappropriate management, not making a referral to the medical officer accounted for the highest rate of inappropriate growth management. There is a lack of clear instruction for HCPs about when a referral should be made for the growth of Orang Asli children [20, 24], who are more prone to underweight problems than other ethnic populations in this country [9]. Health policymakers should consider revising the guideline by including a more intensive intervention, including allowing referral to be made when the growth of Orang Asli children is suggested to be at risk of inadequate growth, even if the plot is within normal growth. This recommendation should be considered for use in any indigenous community, as evidenced by the indigenous population with significantly higher rates of infant and child mortality, perinatal mortality, low birth weight, and age-standardized death rates [35].
- (ii) More than one-third of the underweight cases in this audit were not given timely appointments to attend the clinic. This may be associated with the difficulties of the *Orang Asli* community in seeking healthcare on a regular basis. Cultural and social determinants of health influence indigenous communities' access to health care [35, 36]. The majority of *Orang Asli* live in poverty [7, 33, 37], may be resulting in their lacking the financial capability to pay for transportation or accommodation fees needed for accessing healthcare. Also, the HCPs could consider proactive identify all *Orang Asli* children with severe malnutrition and admit them to refeeding centers [6, 38].
- (iii) A lack of home visits in about 40% of cases could be partly associated with the semi-nomadic lifestyles among some of the tribal groups of *Orang Asli* population and others living in relatively remote areas [39], Geographical logistics limitations could be a factor that causes difficulties for

HCPs in locating the family of the affected child and resulting in inadequacy of home visits.

(iv) One-fifth of the cases were not given health education. One of the main cultural elements for a given community is language. Different tribes of *Orang Asli* have their own language system [39], suggesting that a potential language barrier could be the existence between indigenous communities and non-indigenous HCPs [35]. Although the Ministry of Health Malaysia has established special allocating health services for the *Orang Asli* community, such as a mobile clinic for *Orang Asli* [40], ineffective communication due to language barriers may result in undesired healthcare outcomes.

The overall audit achievements were below the set standard, with less than one-third of the cases being provided with an optimal growth management pathway. Suggestions to improve growth management knowledge should consider referring to the practices in other countries, such as Australia. One strategy includes the presence of cultural training for HCPs providing services indigenous people, which is lacking locally [35, 41]. The potential difficulties encountered by HCPs in implementing the growth management guidance could be attributed to the fact that the majority of HCPs were non-indigenous and lacked training in providing health services to communities who practice a distinctively different culture, live in remote, rural geographic settings, and face socioeconomic disparities, such as indigenous people [9, 35, 39, 42, 43]. At the same time, the local method for improving growth management could be adapted from other states in Malaysia, such as Pahang State, which recorded the highest number of Orang Asli populations and shows convincing results in improving underweight cases among indigenous children. One of the integrated strategies was the introduction of an Orang Asli volunteer training programme in which Orang Asli people act as mediators via partnership with the local community nurses or health care providers to help to identify symptoms of health-related problems among pregnant mothers and children who are sick [32]. Involvement of the indigenous community as healthcare providers is not a new idea. It was a successful intervention when Orang Asli traditional healers were first recruited in training courses in 1957 to perform simple medical tasks such as dressing and acting as intermediary people to connect medical practitioners to their own community [44]. Given these successful examples, this approach could be adapted to overcome the problem of Orang Asli populations being isolated from modern health care.

Limitations

This audit included all *Orang Asli* children less than 2 years of age who have been followed-up under the growth monitoring program. However, it is possible that the current system is unable to include some of the *Orang Asli* children who are geographically isolated from the known *Orang Asli* villages or communities. Additionally, the exact number of children with special needs excluded from the study was not collected.

The growth management for children from the general population was not evaluated for comparison. It is unclear whether the inadequate growth management was caused by other social-cultural factors such as language barriers, cultural acceptance of the types of growth management and food provided, semi-nomadic lifestyle practices, or religious practices. The real lived experience of health workers in managing the growth of Orang Asli children needs further exploration in order to determine their challenges in healthcare delivery to the Orang Asli community so that proper measures can be taken to better address the feasibilities in providing some of the care specified in the guidelines. Meanwhile, the barriers preventing accessibility of Orang Asli population to primary health care and methods to facilitate them for receiving health care services should be investigated.

Conclusion

This study showed that the overall growth management was unsatisfactory. The current interventions for managing underweight *Orang Asli* children need to be reviewed to better meet the needs of the *Orang Asli* community. The prevalence of underweight accounted for at least 40% of *Orang Asli* children less than 2 years of age. A more intensive, stepwise guide and strategy for managing underweight *Orang Asli* children should be considered by the stakeholders to improve this problem.

Abbreviations

HCPs: Healthcare providers.

Acknowledgements

The authors are grateful to the 29 auditors for their willingness to come for training and for contributing to this audit. The assistance provided by matrons Chiew-Ha Foong and Mahinder-Kaur Pritam-Singh for this audit was invaluable. Dr. Hui-Siu Tan provided helpful suggestions for the manuscript. Special thanks to Suria Junus for her support with statistical data management. We would like to thank the Director General of Health Malaysia for permission to publish this article.

Authors' contributions

CC is the main contributor to this manuscript who planned this audit and completed the writing. AS supervised the project entirely, in which he helped to confirm the audit findings, data presentations, and got the stakeholders to make this audit a success. HAI helped with data entry and conducting training for auditors. VKB, NAZ, and HMP provided administrative support and oversaw the entire process of this study. All authors approved the publication of this manuscript.

Funding

The authors received no financial support for the research, authorship, and/or publication of this article.

Availability of data and materials

The datasets generated and/or analysed during the current study are not publicly available due to data confidentiality, but are available from the corresponding author on reasonable request.

Declarations

Ethics approval and consent to participate

The ethics approval was obtained from the Malaysian Medical Research Ethical Committee. The study was also registered with the National Medical Research Registry under the protocol number NMRR-16-1691-32438 (IIR). This study involved the collection of data from the children's clinic notes. A waiver of written informed consent was granted by the Malaysian Medical Research Ethical Committee for this study. No unique identifier for the children was collected. Confidentiality of data collected was maintained throughout the study period. All methods were performed in accordance with the Malaysian NIH Guideline for Conducting Research in the MOH Institutions and Facilities.

Consent for publication

All authors agreed to publish this manuscript.

Competing interests

The authors declared no potential conflicts of interest with respect to the research, authorship, and/or publication of this article.

Author details

¹Clinical Research Centre Perak, Hospital Raja Permaisuri Bainun, Ministry of Health, Level 4, Ambulatory Care Centre (ACC), Jalan Raja Ashman Shah, 30450 Ipoh, Perak, Malaysia. ²Paediatric Department, Hospital Raja Permaisuri Bainun, Ministry of Health, Jalan Raja Ashman Shah, 30450 Ipoh, Perak, Malaysia. ³Perak State Health Department, Ministry of Health, 30000, Ipoh, Perak, Malaysia.

Received: 16 March 2022 Accepted: 1 August 2022 Published online: 10 August 2022

References

- Blössner M, De OM, Prüss-üstün A, Campbell-lendrum D, Corvalán C, Woodward A. Malnutrition quantifying the health impact at national and local levels (WHO environmental burden of disease series, No. 12). Geneva: World Health Organization; 2005.
- Müller O, Krawinkel M. Malnutrition and health in developing countries. CMAJ. 2005;173:2000–3. https://doi.org/10.1503/cmaj.050342.
- Onis M de, Blosssner M, Borghi E, Frongillo EA, Richard Morris. Estimates of global prevalence of childhood underweight in 1990 and 2015. JAMA. 2004;291:2600–2606.
- Popkin BM, LiS A, Ng SW. NOW AND THEN: the global nutrition transition: the pandemic of obesity in developing countries. Nutrients. 2017;58:1–10.
- The economic planning unit. Tenth Malaysia Plan 2011–2015 Putrajaya; 2010. https://www.pmo.gov.my/dokumenattached/RMK/RMK10_E.pdf.
- Amar-Singh HSS. Mortality. Ipoh: Morbidity & Malnutrition; 2008. https:// hoag.moh.gov.my/images/pdf_folder/simposium/tujuh.pdf
- Wong CY, Zalilah MS, Chua EY, Norhasmah S, Chin YS, Siti Nur'Asyura A. Double-burden of malnutrition among the indigenous peoples (orang Asli) of peninsular Malaysia global health. BMC Public Health. 2015;15:1–9. https://doi.org/10.1186/s12889-015-2058-x.
- Al-Mekhlafi MSH, Surin J, Atiya AS, Ariffin WA, Mahdy AKM, Abdullah HC. Current prevalence and predictors of protein-energy malnutrition among schoolchildren in rural peninsular Malaysia. Southeast Asian J Trop Med Public Health. 2008;39:922–31.
- Masroor N, Rahman JA, Han TM, Ali M, Khattak K. Factors affecting nutritional status of children below 24 months in Pekan District. Malaysia: Pahang; 2014. p. 20.

- Khor GL, Shariff ZM. The ecology of health and nutrition of " orang Asli " (indigenous people) women and children in peninsular Malaysia. Tribes and Tribals. 2008;Special Vo:66–77.
- Anto Cordelia TAD, Sylvia Subapriya M, Hnin PA. Nutritional status and dietary intake of semai indigenous children below five years in Perak, peninsular Malaysia. Malaysian J Public Heal Med. 2019;19:84–100.
- Yen WC, Shariff ZM, Adznam SNA, Sulaiman N, Siew CY. Weight and height faltering in the indigenous children (orang Asli) of peninsular Malaysia during the first 2 years of life. Asia Pac J Clin Nutr. 2018;27:886–92.
- Shashikala S, Kandiah M, Zalilah MS, Khor GL. Nutritional status of 1–3– year–old children and maternal care behaviours in the Orang Asli of Malaysia. South African J Clin Nutr. 2005;18:173–80. https://doi.org/10. 1080/16070658.2005.11734061.
- Syed Hussain TPR, Krishnasamy DS, Hassan AAG. Distribution and demography of the orang Asli in Malaysia. Int J Humanit Soc Sci Invent. 2017;6:40–5.
- Murtaza SF, Gan WY, Sulaiman N, Shariff ZM. Factors associated with stunting among orang Asli preschool children in Negeri Sembilan, Malaysia. Malays J Nutr. 2018;24:215–26.
- Ahmed A, Al-Mekhlafi HM, Al-Adhroey AH, Ithoi I, Abdulsalam AM, Surin J. The nutritional impacts of soil-transmitted helminths infections among orang Asli schoolchildren in rural Malaysia. Parasites Vectors. 2012;5:1. https://doi.org/10.1186/1756-3305-5-119.
- Haemamalar K, Ms Z, A NA. Nutritional status of orang Asli (Che Wong tribe) adults in Krau wildlife reserve, Pahang. Malays. J Nutr. 2010;16:55–68.
- World health organization. WHO Child Growth Standards Geneva. 2006; https://www.who.int/childgrowth/standards/Technical_report.pdf.
- World Health Organization. Training course on child growth assessment: WHO child growth standards. Geneva; 2008.
- Ministry of Health Malaysia. Maternal & Child Health Services Manual for nursing staff in the public health service. Putrajay, Malaysia; 2016. https:// fh.moh.gov.my/v3/index.php/component/jdownloads/download/ 18-sektor-kesihatan-ibu/409-manual-perkhidmatan-kesihatan-ibu-anakbaqi-anqqota-jururawat-di-perkhidmatan-kesihatan-awam-2016.
- Haggerty JL, Roberge D, Lévesque J-F, Gauthier J, Loignon C. An exploration of rural-urban differences in healthcare-seeking trajectories: implications for measures of accessibility. Health Place. 2014;28:92–8.
- 22. Thomas JW, Penchansky R. Relating satisfaction with access to utilization of services. Med Care. 1984;22:553–68.
- Jaafa S, Noh KM, Muttalib KA, Othman NH, Healy J. Health Systems in Transition: Malaysia Health System Review. 2013. https://www.google. com/search?client=avg&sxsrf=ACYBGNRX4uOd7Rg8gpn7LaNObYdZ8m mKdw%3A1571971430903&ei=ZmGyXdnkNqaSvQScvKjAAQ&q=malay sia+health+system+review&oq=malaysia+health+review&gs_l=psyab.1.0.0i22i30l4.821796.836533.839500...1.1..1.494.5449.1j10j6j.
- 24. Ministry of Health Malaysia. Guidelines for the implementation of child health services in health and community clinics. Malaysia: Putrajay; 2016. https://fh.moh.gov.my/v3/index.php/component/jdownloads/send/ 20-sektor-kesihatan-kanak-kanak/466-gp-pelaksanaan-perkhidmatan? option=com_jdownloads
- Masroor N, Rahman JA, Han TM, Khattak MAK, Aye A. Factors affecting nutritional status of children below 24 months in Pekan District, Pahang. Malaysia Nargis Malays J Nutr. 2014;20:197–207 http://nutriweb.org.my/ publications/mjn0014_2/default.php.
- Muslim A, Lim YAL, Sofian SM, Shaari SA, Zain ZM. Nutritional status, hemoglobin level and their associations with soil-transmitted helminth infections between Negritos (indigenous) from the inland jungle village and resettlement at town peripheries. PLoS One. 2021;16:1–21. https:// doi.org/10.1371/journal.pone.0245377.
- Khor GL, Shariff ZM. Do not neglect the indigenous peoples when reporting health and nutrition issues of the socio-economically disadvantaged populations in Malaysia. BMC Public Health. 2019;19:1–5.
- Hesham Al-Mekhlafi MS, Surin J, Atiya AS, Ariffin WA, Mohammed Mahdy AK, Che AH. Current prevalence and predictors of protein-energy malnutrition among schoolchildren in rural peninsular Malaysia. Southeast Asian J Trop Med Public Health. 2008;39:932–41.
- 29. Nutrition Division Ministry of Health Malaysia. Guidelines for the rehabilitation program for malnourished children 2015. Malaysia: Putrajay;

- Nutrition Division Ministry of Health Malaysia. Community Feeding Programme: Improving & Sustaining Nutritional Status of Interior Orang Asli/ Pribumi Children. Putrajaya, Malaysia. https://hoag.moh.gov.my/images/ pdf_folder/simposium/tiga.pdf.
- Nutrition department Ministry of Health Malaysia. Community Feeding Programme 2021. https://nutrition.moh.gov.my/en/program-community-feeding/. Accessed 30 Jun 2021.
- Kamaruzaman NA. Breakthough in orang Asli health services. In: 21st Family Medicine Scientific Conference 3rd August 2018. Ipoh, Malaysia; 2018.
- 33. United Nations Development Programme Malaysia. Study and Review of the Socio-Economic Status of Aboriginal Peoples (Orang Asli) in Peninsular Malaysia for the Formulation of a National Development Plan for the Orang Asli. 2014. https://www.my.undp.org/content/malaysia/en/ home/operations/projects/poverty_reduction/75636_OrangAsli.html#:~: text=ThepredominantindigenouspopulationsofPeninsularMalaysiaareth eOrangAsli.&text=ln2006%2Cwhilethenational,poorandhardcorepoor. Accessed 29 Aug 2020.
- De OM, Blössner M. WHO Global Database on Child Growth and Malnutrition; 1997.
- Li J-L. Cultural barriers lead to inequitable healthcare access for Aboriginal Australians and Torres Strait islanders. Chin Nurs Res 2017;4:207–210. doi:https://doi.org/https://doi.org/10.1016/j.cnre.2017.10.009.
- Davy C, Harfield S, McArthur A, Munn Z, Brown A. Access to primary health care services for indigenous peoples: A framework synthesis. Int J Equity Health. 2016;15:1–9. https://doi.org/10.1186/s12939-016-0450-5.
- Ooi KH. Poverty, Inequality and the lack of basic rights experienced by the orang Asli in. Malaysia. 2019;March:1–4.
- Amar-Singh HSS. Malnutrition and Poverty among the Orang Asli (Indigenous) Children of Malaysia. Submission for UN Special Rapporteur on Extreme Poverty. 2019, Malaysia. https://www.ohchr.org/Documents/ Issues/Poverty/VisitsContributions/Malaysia/IndigenousChildren.pdf.
- Masron T, Masami F, Ismail N. Orang Asli in Peninsular Malaysia : Population. Spatial Distribution Socio-Economic Condition. 2010;75–115.
- Jaafar S, Noh KM, Muttalib KA, Othman NH, Healy J. Malaysian Health System Review. Health Syst Transit. 2012;2.
- Aboriginal and Torres Strait Islander Cultural Capability Team. Aboriginal and Torres Strait Islander patient care guidelines. 2014;283.
- 42. National Collaborating Centre for Aboriginal health (NCCIH). An overview Abororiginal health in Canada. British Columbia; 2013.
- Pulver L, Haswell M, Ring I, Waldon J, Clark W, Whetung V, et al. Indigenous Health-Australia, Canada, Aotearoa New Zealand and the United States–Laying claim to a future that embraces health for us all. World Heal 2010;:1–106. http://www.who.int/healthsystems/topics/financing/ healthreport/IHNo33.pdf.
- Bedford KJA. Government healthcare for the indigenous minority of peninsular. Indones Malay World. 2009;37:23–44.

Publisher's Note

Springer Nature remains neutral with regard to jurisdictional claims in published maps and institutional affiliations.

Ready to submit your research? Choose BMC and benefit from:

- fast, convenient online submission
- thorough peer review by experienced researchers in your field
- rapid publication on acceptance
- support for research data, including large and complex data types
- gold Open Access which fosters wider collaboration and increased citations
- maximum visibility for your research: over 100M website views per year

At BMC, research is always in progress.

Learn more biomedcentral.com/submissions

